Introduction of Positive Cardiometabolic Health for People with an Intellectual Disability: an Early Intervention Framework



Julian Trollor

Head, Department of Developmental Disability Neuropsychiatry

Chair, Intellectual Disability Mental Health

School of Psychiatry, UNSW Medicine

j.trollor@unsw.edu.au







What will happen today?

- A forum for people with ID, carers and health professionals
- Launching Framework and resources
- Talks and panels
- Panels will respond to your questions



What is the aim?



- Helping people with an ID, and carers know about staying healthy
- Helping medical professionals help people with ID to stay healthy
- Focus on heart and body ("Cardiometabolic")
- How these things interact with mental health and treatments





What is the problem?

- People with ID:
 - Can find it hard to live active, healthy lives
 - Can find it hard to get help from the doctor
 - May have untreated risk factors for heart and body health
 - As a result, compared to people without ID:
 - Are at risk for "Cardiometabolic diseases", often at a younger age
 - Die at twice the rate from potentially avoidable causes, the commonest of which is cardiovascular diseases









"persons with disabilities have the right to the enjoyment of the highest attainable standard of health"¹

¹ Convention on the Rights of Persons with Disabilities and Optional Protocol Article 25 http://www.un.org/disabilities/documents/convention/convoptprot-e.pdf









How do we fix the problem?

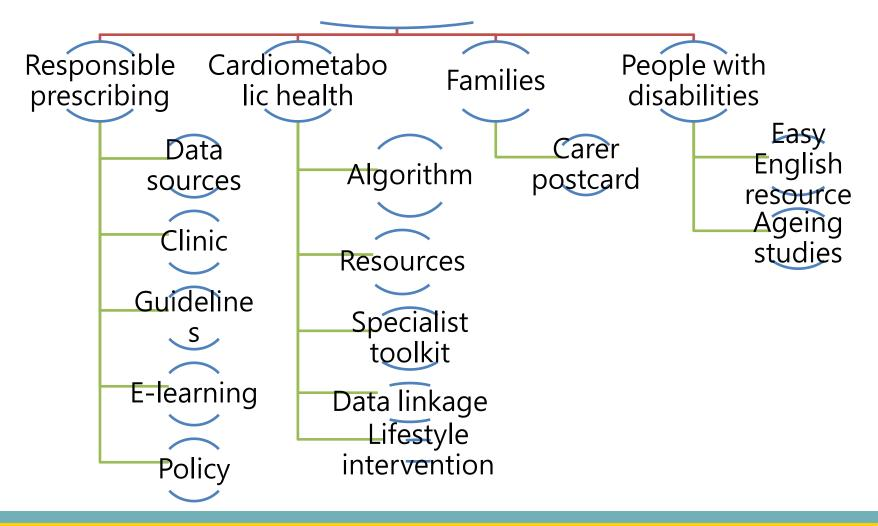
- Show how important the problem is
- Advocate for improvement
- Educate health professionals, people with ID and carers
- Design tools that:
 - Help health professionals do a better job
 - Help people with ID access health professionals and services
 - Are tailored to the needs of people with ID







Cardiometabolic Health







What do we want you to know?

- If you are a person with ID or a carer, we want you to know about:
 - Things that are not good for heart and body health
 - Things you can do to keep your heart and body healthy
 - How to work with your doctor and supports on your heart and body health







What do we want you to know?



- If you are a health professional, we want you to know:
 - About cardiometabolic risk factors in people with ID and their impact
 - How to use the early intervention framework to assist screening and intervention for Cardiometabolic risk in people with ID
 - How to work in a multidisciplinary way on risk factor reduction
 - How to access resources on safe and responsible psychotropic prescribing
 - How to access resources to assist you to work with people with ID





Health and wellbeing in people with intellectual disability: the person









Things that increase risk for people with ID

- Higher rates of medicines for mental health
- Longer use of medicines from younger age
- Having risk factors for Cardiometabolic diseases eg being overweight, not being active
- Some genes
- Not enough money eg to spend on healthy living
- Poor access to healthcare





Medications: for mental health or behaviour

- Sometimes they are necessary
- But sometimes they should have been reviewed and stopped (or never started)
- Many medicines increase weight, raise blood pressure and cause changes in blood sugar and blood fats
- A big problem are antipsychotic medicines, especially ones like olanzapine and clozapine
- This means that special monitoring of risk factors is required for someone on medications for mental ill health or behaviours of concern








Medications: for other health conditions

- In general practice:
 - Overall less medication used
 - Less of: drugs to treat problems like blood pressure, diabetes, high cholesterol
 - But more of: antipsychotics, epilepsy drugs







Physical Inactivity



- People with ID are less physically active than people without ID
- Same for children, youth, adults, and older adults
- Some things that can affect physical activity include:
 - Physical (mobility, balance), sensory and/or cognitive impairments
 - Mental health and behavioural issues
 - Lack of money for specialised sporting equipment
 - Lack of accessible and appropriate facilities.
 - Lack of confidence of sporting and exercise professionals to meet the specific needs of people with an ID.









Being Overweight or Obese

- People with ID are more likely than people without ID to be overweight or obese
- Same for children, adolescents and adults with ID
- Some things that can affect weight include:
 - Lower rates of physical activity
 - Lack of awareness of the health impacts of obesity
 - Feelings of isolation related to social stigma
 - Medicines for mental health
 - Certain genetic syndromes associated with ID also impact appetite,
 - Accommodation type (and culture)
 - less restrictive residential settings having an increased risk for obesity

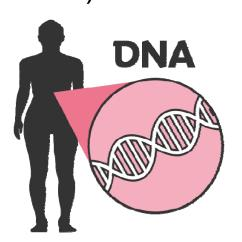






Factors linked to birth or Genetic Syndromes

- low birthweight is linked to ID and poorer cardiometabolic outcomes
 - early onset atherosclerosis, increased rates of hypertension, diabetes, cardiovascular mortality
- Several genetic syndromes are linked with cardiometabolic disease risk factors (see algorithm)





Socioeconomic Disadvantage

- Independently associated with increased cardiometabolic risk
- Lack of jobs for people with ID











Health Care Barriers

- People with ID can experience barriers to quality healthcare eg
 - Difficulty identifying and/or communicating symptoms and healthcare needs
 - Avoidance of having tests and procedures
 - Lack of skilled and confident health professionals
 - Lack of specific health care services
 - Underdiagnosis and management of chronic health conditions











Positive Cardiometabolic Health for People with an Intellectual Disability: A suite of resources

- 2 online resources that help health professionals support cardiometabolic health in youth and adults with ID
- Toolkit of resources, tips for working with people with ID and factsheets to print off for people with ID
- Postcards resource for people with ID & carers
- Peer reviewed articles
- Additional prescribing & cardiometabolic health resources in development include:
 - Podcasts, focusing on responsible prescribing of psychotropic medication in people with ID
 - An online learning module for professionals focusing on cardiometabolic health and use of the Algorithm





ADAPT YOUR PRACTICE while addressing STANDARD TARGETS

Plan for: communication adjustments; engagement with support networks; extra time; consent; teamwork.

Activity

- 150 minutes moderate intensity exercise per week (e.g. 30 minutes 5 days per week)
- » Reduce sedentary behaviour

Diet, lifestyle weight/waist

- » Non-smoker, balanced diet, minimise alcohol and other drug use
- BMI²: 18.5 24.9 kg/m²
 Waist circumference:
 <94 cm males,
 <80 cm females

Socioeconomic resources

- » Socioeconomic status is associated with cardiometabolic health.
- Ensure adequate access to housing, healthcare, transportation, education and employment opportunities

Blood pressure

- » For most: <140 mmHg systolic and <90 mmHg diastolic
- » For people with diabetes, chronic kidney disease or vascular disease: <130/80 mmHg</p>

Glucose regulation

- » FPG target: <5.5 mmol/L
- » Individualise HbA1c targets for people with diabetes, generally <7% (53 mmol/mol)³
- » For aversion to venepuncture see over

Fasting blood lipids

- TChol ≤5.5 mmol/L
- » I DL ≤4 mmol/L
- For people with high CV risk (e.g. diabetes, hypertension, chronic kidney disease and prior heart disease): consider LDL ≤2 mmol/L
- » Trig ≤1.6 mmol/L

Psychotropic prescription

- Evidence based prescription to treat symptoms of defined mental illness and/or when challenging behaviours are severe and non-responsive to other interventions
- » Minimum effective dose and length of treatment⁴

Any values outside of target range: DON'T JUST SCREEN - INTERVENE

Tailored intervention brochures can be downloaded from https://3dn.unsw.edu.au/positive-cardiometabolic-health-ID

Using a person-centred approach PROVIDE TAILORED LIFESTYLE & NUTRITIONAL INTERVENTIONS:

If arranging multidisciplinary follow-up falls outside your practice scope make appropriate referrals to the person's GP and ensure proactive follow-up.

For physical health interventions create a GP Management Plan (MBS item: 721) and a Team Care Co-ordination Plan (MBS item: 723).

For Mental Health interventions consider using a Mental Health Treatment Plan (MBS items: 2700, 2701, 2715 or 2717) and referral to a psychiatrist and/or psychologist.

- Provide a tailored exercise prescription and account for any co-existing physical impairments*
- Consider referral to exercise physiologist (MBS item: 10953) or physiotherapist (MBS item: 10960)
- » Consider referral to dietitian (MBS item: 10954); exercise physiologist (MBS item: 10953); physiotherapist (MBS item: 10960); occupational therapist (MBS item: 10958)⁵
- » Referral to smoking or D&A cessation program
- Include social worker in multidisciplinary case conference (MBS items: 735 – 758). If the person has a diagnosed mental illness they can also receive individual social worker sessions (MBS item: 80150)
- Referral to disability support services

- Consider antihypertensive therapy if lifestyle intervention alone is insufficient*
- » Limit salt in diet
- » Education about <u>blood</u> <u>pressure</u> management
- Tailor diabetes education/ intervention (diabetes educator (MBS item: 10951))
 DIABETES: FPG ≥7.0 mmol/L; RPG
- ≥11.1 mmol/L; HbA1c >5.6% (38 mmol/mol) — Endocrine review.
- monitor HbA1c 3 monthly
 AT RISK: 5.6 6.9 mmol/L
 6 monthly glucose
- 6 monthly glucose monitoring, consider metformin if lifestyle intervention insufficient
- Consider Statin if lifestyle intervention alone is insufficient*. Consider in context of absolute risk stratification
- Fibrate for triglycerides
- Consider switching,
 decreasing or discontinuing
 if metabolic side effects
 emerge; rationalise
 any polypharmacy;
 where possible avoid
 high metabolic liability
 medication as first
 line treatment* (Home
 medicines review —
 MBS item: 900); provide

¹Certain causes of intellectual disability may after baseline cardiometabolic risk — see over. ²BMI may be inaccurate if person has muscle wasting. If BMI is >30, assume at risk waist circumference. ³Higher HbA¹c levels (e.g. <8.0%, (64 mmol/mol)) are acceptable in those with reduced ability to detect or treat hypoglycaemia, the elderly, or those with reduced life expectancy. ⁴Weight gain in first 3 months should be <5 kg (or ≤7% from baseline); ⁵In people with dietary insufficiencies consider checking foliate and Vit B12. *Consider referral to specialist if additional input required.

ADAPT YOUR PRACTICE while addressing STANDARD TARGETS

Plan for: communication adjustments; engagement with support networks; extra time; consent; teamwork.

Any values outside of target range: DON'T JUST SCREEN - INTERVENE

If arranging multidisciplinary follow-up falls outside your practice scope make appropriate referrals to the person's GP and ensure proactive follow-up.

ADAPT YOUR PRACTICE while addressing STANDARD TARGETS¹

Plan for: communication adjustments; engagement with support networks; extra time; consent; teamwork.

Activity	Diet, lifestyle weight/walst	Socioeconomic resources	Blood pressure	Glucose regulation	Fasting blood lipids	Psychotropic prescription
 150 minutes moderate intensity exercise per week (e.g. 30 minutes 5 days per week) Reduce sedentary behaviour 	 Non-smoker, balanced diet, minimise alcohol and other drug use BMI²: 18.5 – 24.9 kg/m² Waist circumference: <94 cm males, <80 cm females 	Socioeconomic status is associated with cardiometabolic health. Ensure adequate access to housing, healthcare, transportation, education and employment opportunities	 For most: <140 mmHg systolic and <90 mmHg diastolic For people with diabetes, chronic kidney disease or vascular disease: <130/80 mmHg 	 FPG target: <5.5 mmol/L Individualise HbA1c targets for people with diabetes, generally <7% (53 mmol/mol)³ For aversion to venepuncture see over 	 TChol ≤5.5 mmol/L LDL ≤4 mmol/L For people with high CV risk (e.g. diabetes, hypertension, chronic kidney disease and prior heart disease): consider LDL ≤2 mmol/L Trig ≤1.6 mmol/L 	» Evidence based prescription to treat symptoms of defined mental illness and/or when challenging behaviours are severe and non-responsive to other interventions » Minimum effective dose and length of treatment ⁴

ADAPT YOUR PRACTICE while addressing STANDARD TARGETS

Plan for: communication adjustments; engagement with support networks; extra time; consent; teamwork.

Activity

- 150 minutes moderate intensity exercise per week (e.g. 30 minutes 5 days per week)
- Reduce sedentary behaviour

Diet, lifestyle weight/waist

- Non-smoker, balanced diet, minimise alcohol and other drug use
- » BMI²: 18.5 24.9 kg/m² Waist circumference: <94 cm males, <80 cm females</p>

Socioeconomic resources

- » Socioeconomic status is associated with cardiometabolic health.
- » Ensure adequate access to housing, healthcare, transportation, education and employment opportunities

Blood pressure

- » For most: <140 mmHg systolic and <90 mmHg diastolic
- » For people with diabetes, chronic kidney disease or vascular disease: <130/80 mmHg</p>

Glucose regulation

- » FPG target: <5.5 mmol/L
- » Individualise HbA1c targets for people with diabetes, generally <7% (53 mmol/mol)³
- » For aversion to venepuncture see over

Fasting blood lipids

- TChol ≤5.5 mmol/L
- » LDL ≤4 mmol/L
- For people with high CV risk (e.g. diabetes, hypertension, chronic kidney disease and prior heart disease): consider LDL ≤2 mmol/L
- Trig ≤1.6 mmol/L

Psychotropic prescription

- Evidence based prescription to treat symptoms of defined mental illness and/or when challenging behaviours are severe and non-responsive to other interventions
- » Minimum effective dose and length of treatment⁴

Any values outside of target range: DON'T JUST SCREEN - INTERVENE

Tailored intervention brochures can be downloaded from https://3dn.unsw.edu.au/positive-cardiometabolic-health-ID



ADAPT YOUR PRACTICE while addressing STANDARD TARGETS

Plan for: communication adjustments; engagement with support networks; extra time; consent; teamwork.

Activity

- 150 minutes moderate intensity exercise per week (e.g. 30 minutes 5 days per week)
- » Reduce sedentary behaviour

Using

For Mental H

- Provide a tailored exercise prescription and account for any co-existing physical impairments*
- Consider referral to exercise physiologist (MBS item: 10953) or physiotherapist (MBS item: 10960)
- Consider referral Include of detition in mu (MBS item: 10954); conference of the con
 - in multidisciplinary case conference (MBS Items: 735 758). If the person has a diagnosed mental illness they can also receive individual social worker sessions (MBS Item: 80150)

 Referral to disability support services
- Consider antihypertensive therapy if lifestyle intervention alone is insufficient*

 Limit salt in diet

 Education about blood pressure management
- FPG ≥7.0 mmol/L; RPG ≥11.1 mmol/L; HbA1c >5.6% (38 mmol/mol) - Endocrine review, monitor HbA1e 3 monthly AT RISK: 5.6 - 6.9 mmol/L - 6 monthly glucose monitoring, consider metformin if lifestyle intervention insufficient

Consider Statin if lifestyle intervention alone is insufficient*. Consider in context of absolute risk stratification.

decreasing or discontinuing
if metabolic side effects
emerge; rationalise
any polypharmacy;
where possible avoid
high metabolic liability
medication as first
line treatment* (flome
medicines review –
MBS item: 900); provide
psycholropic education

¹Certain causes of intellectual disability ma to detect or treat hypoglycaemia, the elde

ADAPT YOUR PRACTICE while addressing STANDARD TARGETS

Plan for: communication adjustments; engagement with support networks; extra time; consent; teamwork.

Activity

- 150 minutes moderate intensity exercise per week (e.g. 30 minutes 5 days per week)
- » Reduce sedentary behaviour

Diet, lifestyle weight/waist

- » Non-smoker, balanced diet, minimise alcohol and other drug use
- BMI²: 18.5 24.9 kg/m² Waist circumference: <94 cm males, <80 cm females

Any valu

Tailored intervent

Using a person-centred

If arranging multidisciplinary foll
For physical health interve
For Mental Health interventions consider us

- Provide a tailored exercise prescription and account for any co-existing physical impairments*
- Consider referral to exercise physiologist (MBS item: 10953) or physiotherapist (MBS item: 10960)
- consider referral to dietitian (MBS item: 10954); exercise physiologist (MBS item: 10953); physiotherapist (MBS item: 10960); occupational therapist (MBS item: 10958)⁵
 Referral to smoking or

D&A cessation program

¹Certain causes of intellectual disability may after baseline cardiometabolic risk — see to detect or treat hypoglycaemia, the elderly, or those with reduced life expectancy.

ADAPT YOUR PRACTICE while addressing STANDARD TARGETS

Plan for: communication adjustments; engagement with support networks; extra time; consent; teamwork.

Activity

- 150 minutes moderate intensity exercise per week (e.g. 30 minutes 5 days per week)
- » Reduce sedentary behaviour

Diet, lifestyle weight/waist

- » Non-smoker, balanced diet, minimise alcohol and other drug use
- » BMI²: 18.5 24.9 kg/m² Waist circumference: <94 cm males, <80 cm females</p>

Socioeconomic resources

- » Socioeconomic status is associated with cardiometabolic health.
- » Ensure adequate access to housing, healthcare, transportation, education and employment opportunities

Any values outside of targe

Tailored intervention brochures can be downlo

Using a person-centred approach PROVIDI

If arranging multidisciplinary follow-up falls outside your practice.

For physical health interventions create a GP Manager For Mental Health interventions consider using a Mental Health Treatm

- Provide a tailored exercise prescription and account for any co-existing physical impairments*
- Consider referral to exercise physiologist (MBS item: 10953) or physiotherapist (MBS item: 10960)
- » Consider referral to <u>dietitian</u> (MBS item: 10954); <u>exercise physiologist</u> (MBS item: 10953); <u>physiotherapist</u> (MBS item: 10960); <u>occupational therapist</u> (MBS item: 10958)⁵
- » Referral to smoking or D&A cessation program
- Include social worker in multidisciplinary case conference (MBS items: 735 – 758). If the person has a diagnosed mental illness they can also receive individual social worker sessions (MBS item: 80150)
- » Referral to disability support services

¹Certain causes of intellectual disability may after baseline cardiometabolic risk — see over. ²BMI may be inaccurate if person leto detect or treat hypoglycaemia, the elderly, or those with reduced life expectancy. ⁴Weight gain in first 3 months should be

ADAPT YOUR PRACTICE while addressing STANDARD TARGETS

Plan for: communication adjustments; engagement with support networks; extra time; consent; teamwork.

Activity

- 150 minutes moderate intensity exercise per week (e.g. 30 minutes 5 days per week)
- » Reduce sedentary behaviour

Diet, lifestyle weight/waist

- » Non-smoker, balanced diet, minimise alcohol and other drug use
- » BMI²: 18.5 24.9 kg/m² Waist circumference: <94 cm males, <80 cm females

Socioeconomic resources

- » Socioeconomic status is associated with cardiometabolic health.
- Ensure adequate access to housing, healthcare, transportation, education and employment opportunities

Blood pressure

- » For most: <140 mmHg systolic and <90 mmHg diastolic
- » For people with diabetes, chronic kidney disease or vascular disease: <130/80 mmHg</p>

Any values outside of target range: DON'T JUS

Tailored intervention brochures can be downloaded from https://3dn.unsw

Using a person-centred approach PROVIDE TAILORED LIFES

If arranging multidisciplinary follow-up falls outside your practice scope make appropriate For physical health interventions create a GP-Management Plan (MBS item: 721) an For Mental Health interventions consider using a Mental Health Treatment Plan (MBS items: 2700, 2

- Provide a tailored exercise prescription and account for any co-existing physical impairments*
- Consider referral to exercise physiologist (MBS item: 10953) or physiotherapist (MBS item: 10960)
- » Consider referral to <u>dietitian</u> (MBS item: 10954); <u>exercise physiologist</u> (MBS item: 10953); <u>physiotherapist</u> (MBS item: 10960); <u>occupational therapist</u> (MBS item: 10958)⁵
- » Referral to smoking or D&A cessation program
- Include social worker in multidisciplinary case conference (MBS items: 735-758). If the person has a diagnosed mental illness they can also receive individual social worker sessions (MBS item: 80150)
- Referral to disability support services

- » Consider antihypertensive therapy if lifestyle intervention alone is insufficient*
- Limit salt in diet
- » Education about blood pressure management

¹Certain causes of intellectual disability may after baseline cardiometabolic risk — see over. ²BMI may be inaccurate if person has muscle wasting. If BMI is >30, assume to detect or treat hypoglycaemia, the elderly, or those with reduced life expectancy. ⁴Weight gain in first 3 months should be <5 kg (or ≤7% from baseline); ³In people

ADAPT YOUR PRACTICE while addressing STANDARD TARGETS

Plan for: communication adjustments; engagement with support networks; extra time; consent; teamwork.

Activity

- 150 minutes moderate intensity exercise per week (e.g. 30 minutes 5 days per week)
- » Reduce sedentary behaviour

Diet, lifestyle weight/waist

- » Non-smoker, balanced diet, minimise alcohol and other drug use
- » BMI²: 18.5 24.9 kg/m² Waist circumference: <94 cm males, <80 cm females

Socioeconomic resources

- » Socioeconomic status is associated with cardiometabolic health.
- » Ensure adequate access to housing, healthcare, transportation, education and employment opportunities

Blood pressure

- » For most: <140 mmHg systolic and <90 mmHg diastolic
- » For people with diabetes, chronic kidney disease or vascular disease: <130/80 mmHg</p>

Glucose regulation

- » FPG target: <5.5 mmol/L
- » Individualise HbA1c targets for people with diabetes, generally <7% (53 mmol/mol)³
- » For aversion to venepuncture see over

Any values outside of target range: DON'T JUST SCREEN - INTE

Tailored intervention brochures can be downloaded from https://3dn.unsw.edu.au/positive-cardiomet

Using a person-centred approach PROVIDE TAILORED LIFESTYLE & NUTRITION

If arranging multidisciplinary follow-up falls outside your practice scope make appropriate referrals to the person's GP a For physical health interventions create a GP Management Plan (MBS item: 721) and a Team Care Co-ordinatic For Mental Health interventions consider using a Mental Health Treatment Plan (MBS items: 2700, 2701, 2715 or 2717) and reference to the person's GP and the person's GP arranging multidisciplinary follow-up falls outside your practice scope make appropriate referrals to the person's GP arranging multidisciplinary follow-up falls outside your practice scope make appropriate referrals to the person's GP arranging multidisciplinary follow-up falls outside your practice scope make appropriate referrals to the person's GP arranging multidisciplinary follow-up falls outside your practice scope make appropriate referrals to the person's GP arranging falls outside your practice scope make appropriate referrals to the person's GP arranging falls outside your practice scope make appropriate referrals to the person's GP arranging falls outside your practice scope make appropriate referrals to the person's GP arranging falls outside your practice scope make appropriate referrals to the person's GP arranging falls outside your practice scope make appropriate referrals to the person's GP arranging falls outside your practice scope make appropriate referral to the person of the pers

- Provide a tailored

 exercise prescription
 and account for any
 co-existing physical
 impairments*
- Consider referral to exercise physiologist (MBS item: 10953) or physiotherapist (MBS item: 10960)
- » Consider referral to <u>dietitian</u> (MBS item: 10954); <u>exercise physiologist</u> (MBS item: 10953); <u>physiotherapist</u> (MBS item: 10960); <u>occupational therapist</u> (MBS item: 10958)⁵
- Referral to smoking or D&A cessation program
- Include social worker in multidisciplinary case conference (MBS items: 735-758). If the person has a diagnosed mental illness they can also receive individual social worker sessions (MBS item: 80150)
- Referral to disability support services

- Consider antihypertensive therapy if lifestyle intervention alone is insufficient*
- » Limit salt in diet
- » Education about <u>blood</u> <u>pressure</u> management
- Tailor diabetes education/ intervention (diabetes educator (MBS item: 10951)) DIABETES:
 EDG > 7.0 mmod/l : BBG
- FPG ≥7.0 mmol/L; RPG ≥11.1 mmol/L; HbA1c >5.6% (38 mmol/mol)
- Endocrine review, monitor HbA1c 3 monthly
 AT RISK: 5.6 – 6.9 mmol/L
- 6 monthly glucose monitoring, consider metformin if lifestyle intervention insufficient

¹Certain causes of intellectual disability may after baseline cardiometabolic risk — see over. ²BMI may be inaccurate if person has muscle wasting. If BMI is >30, assume at risk waist circumference. ³Higher Hb, to detect or treat hypoglycaemia, the elderly, or those with reduced life expectancy. ⁴Weight gain in first 3 months should be <5 kg (or ≤7% from baseline); ³In people with dietary insufficiencies consider che

ADAPT YOUR PRACTICE while addressing STANDARD TARGETS

Plan for: communication adjustments; engagement with support networks; extra time; consent; teamwork.

Activity

- 150 minutes moderate intensity exercise per week (e.g. 30 minutes 5 days per week)
- » Reduce sedentary behaviour

Diet, lifestyle weight/waist

- » Non-smoker, balanced diet, minimise alcohol and other drug use
- » BMI²: 18.5 24.9 kg/m² Waist circumference: <94 cm males,</p>

<80 cm females

Socioeconomic resources

- » Socioeconomic status is associated with cardiometabolic health.
- » Ensure adequate access to housing, healthcare, transportation, education and employment opportunities

Blood pressure

- » For most: <140 mmHg systolic and <90 mmHg diastolic
- » For people with diabetes, chronic kidney disease or vascular disease: <130/80 mmHg</p>

Glucose regulation

- » FPG target: <5.5 mmol/L
- » Individualise HbA1c targets for people with diabetes, generally <7% (53 mmol/mol)³
- » For aversion to venepuncture see over

Fasting blood lipids

- TChol ≤5.5 mmol/L
- » LDL ≤4 mmol/L
- For people with high CV risk (e.g. diabetes, hypertension, chronic kidney disease and prior heart disease): consider LDL ≤2 mmol/L
- Trig ≤1.6 mmol/L

Any values outside of target range: DON'T JUST SCREEN - INTERVENE

Tailored intervention brochures can be downloaded from https://3dn.unsw.edu.au/positive-cardiometabolic-health-ID

Using a person-centred approach PROVIDE TAILORED LIFESTYLE & NUTRITIONAL INTERVENTI

If arranging multidisciplinary follow-up falls outside your practice scope make appropriate referrals to the person's GP and ensure proactive follow-up For physical health interventions create a GP Management Plan (MBS item: 721) and a Team Care Co-ordination Plan (MBS item: 723).

For Mental Health interventions consider using a Mental Health Treatment Plan (MBS items: 2700, 2701, 2715 or 2717) and referral to a psychiatrist and/or p

- Provide a tailored

 exercise prescription
 and account for any
 co-existing physical
 impairments*
- Consider referral to exercise physiologist (MBS item: 10953) or physiotherapist (MBS item: 10960)
- » Consider referral to <u>dietitian</u> (MBS item: 10954); <u>exercise physiologist</u> (MBS item: 10953); <u>physiotherapist</u> (MBS item: 10960); <u>occupational therapist</u> (MBS item: 10958)⁵
- » Referral to smoking or D&A cessation program
- Include social worker in multidisciplinary case conference (MBS items: 735 – 758). If the person has a diagnosed mental illness they can also receive individual social worker sessions (MBS item: 80150)
- Referral to disability support services

- » Consider antihypertensive therapy if lifestyle intervention alone is insufficient*
- » Limit salt in diet
- » Education about blood pressure management
- Tailor diabetes education/ intervention (diabetes educator (MBS item: 10951))
 DIABETES:
- FPG ≥7.0 mmol/L; RPG ≥11.1 mmol/L; HbA1c >5.6% (38 mmol/mol)
- Endocrine review, monitor HbA1c 3 monthly
 AT RISK: 5.6 – 6.9 mmol/L
- 6 monthly glucose monitoring, consider metformin if lifestyle intervention insufficient
- Consider Statin if lifestyle intervention alone is insufficient*. Consider in context of absolute risk stratification
- Fibrate for triglycerides

¹Certain causes of intellectual disability may after baseline cardiometabolic risk — see over. ²BMI may be inaccurate if person has muscle wasting. If BMI is >30, assume at risk waist circumference. ³Higher HbA1c levels (e.g. <8.0%, (64 mmo/moij) are to detect or treat hypoglycaemia, the elderly, or those with reduced life expectancy. ⁴Weight gain in first 3 months should be <5 kg (or ≤7% from baseline); ⁵In people with dietary insufficiencies consider checking folate and Vit B12. *Consider referral

ADAPT YOUR PRACTICE while addressing STANDARD TARGETS

Plan for: communication adjustments; engagement with support networks; extra time; consent; teamwork.

Activity

- 150 minutes moderate intensity exercise per week (e.g. 30 minutes 5 days per week)
- » Reduce sedentary behaviour

Diet, lifestyle weight/waist

- » Non-smoker, balanced diet, minimise alcohol and other drug use
- BMI²: 18.5 24.9 kg/m²
 Waist circumference:
 <94 cm males,
 <80 cm females

Socioeconomic resources

- » Socioeconomic status is associated with cardiometabolic health.
- Ensure adequate access to housing, healthcare, transportation, education and employment opportunities

Blood pressure

- » For most: <140 mmHg systolic and <90 mmHg diastolic
- » For people with diabetes, chronic kidney disease or vascular disease: <130/80 mmHg</p>

Glucose regulation

- » FPG target: <5.5 mmol/L
- » Individualise HbA1c targets for people with diabetes, generally <7% (53 mmol/mol)³
- » For aversion to venepuncture see over

Fasting blood lipids

- TChol ≤5.5 mmol/L
- » I DL ≤4 mmol/L
- For people with high CV risk (e.g. diabetes, hypertension, chronic kidney disease and prior heart disease): consider LDL ≤2 mmol/L
- » Trig ≤1.6 mmol/L

Psychotropic prescription

- Evidence based prescription to treat symptoms of defined mental illness and/or when challenging behaviours are severe and non-responsive to other interventions
- » Minimum effective dose and length of treatment⁴

Any values outside of target range: DON'T JUST SCREEN - INTERVENE

Tailored intervention brochures can be downloaded from https://3dn.unsw.edu.au/positive-cardiometabolic-health-ID

Using a person-centred approach PROVIDE TAILORED LIFESTYLE & NUTRITIONAL INTERVENTIONS:

If arranging multidisciplinary follow-up falls outside your practice scope make appropriate referrals to the person's GP and ensure proactive follow-up.

For physical health interventions create a GP Management Plan (MBS item: 721) and a Team Care Co-ordination Plan (MBS item: 723).

For Mental Health interventions consider using a Mental Health Treatment Plan (MBS items: 2700, 2701, 2715 or 2717) and referral to a psychiatrist and/or psychologist.

- Provide a tailored exercise prescription and account for any co-existing physical impairments*
- Consider referral to exercise physiologist (MBS item: 10953) or physiotherapist (MBS item: 10960)
- » Consider referral to dietitian (MBS item: 10954); exercise physiologist (MBS item: 10953); physiotherapist (MBS item: 10960); occupational therapist (MBS item: 10958)⁵
- » Referral to smoking or D&A cessation program
- Include social worker in multidisciplinary case conference (MBS items: 735 – 758). If the person has a diagnosed mental illness they can also receive individual social worker sessions (MBS item: 80150)
- Referral to disability support services

- Consider antihypertensive therapy if lifestyle intervention alone is insufficient*
- » Limit salt in diet
- » Education about <u>blood</u> <u>pressure</u> management
- Tailor diabetes education/ intervention (diabetes educator (MBS item: 10951))
 DIABETES: FPG ≥7.0 mmol/L; RPG
- ≥11.1 mmol/L; HbA1c >5.6% (38 mmol/mol) — Endocrine review.
- monitor HbA1c 3 monthly
 AT RISK: 5.6 6.9 mmol/L
 6 monthly glucose
- 6 monthly glucose monitoring, consider metformin if lifestyle intervention insufficient
- Consider Statin if lifestyle intervention alone is insufficient*. Consider in context of absolute risk stratification
- Fibrate for triglycerides
- Consider switching,
 decreasing or discontinuing
 if metabolic side effects
 emerge; rationalise
 any polypharmacy;
 where possible avoid
 high metabolic liability
 medication as first
 line treatment* (Home
 medicines review —
 MBS item: 900); provide

¹Certain causes of intellectual disability may after baseline cardiometabolic risk — see over. ²BMI may be inaccurate if person has muscle wasting. If BMI is >30, assume at risk waist circumference. ³Higher HbA¹c levels (e.g. <8.0%, (64 mmol/mol)) are acceptable in those with reduced ability to detect or treat hypoglycaemia, the elderly, or those with reduced life expectancy. ⁴Weight gain in first 3 months should be <5 kg (or ≤7% from baseline); ⁵In people with dietary insufficiencies consider checking foliate and Vit B12. *Consider referral to specialist if additional input required.

ADAPT YOUR PRACTICE while addressing STANDARD TARGETS¹

Plan for: communication adjustments; engagement with support networks; extra time; consent; teamwork.

Activity

- » Physical activity: (e.g. >60 mins per day) » Screen-based activities:
- » Screen-based activities: <2 hrs per day</p>

Diet, lifestyle weight/waist

- » Non-smoker, balanced diet, no alcohol or other drug use
- » BMI2: ≤85th centile
- » Waist: height ratio: <0.5

Socioeconomic resources

- » Socioeconomic status is associated with cardiometabolic health
- » Ensure adequate access to housing, healthcare, transportation, education and employment opportunities

Blood pressure

- » < 90th centile
- » Use appropriate cuff size for arm circumference

Glucose regulation

- » For most: FPG ≤5.5 mmol/L; HbA1c <42 mmol/mol (6.0%)
- » For people with diabetes: HbA1c <58 mmol/mol (7.5%)
- » For aversion to venepuncture see over

Fasting blood lipids

- » Total Chol <4.4 mmol/L
- » LDL <2.85 mmol/L
- » HDL >1.56 mmol/L
- » Trig <1.02 mmol/L

Psychotropic prescription

- » Evidence based prescription to treat symptoms of defined mental illness and/or when challenging behaviours are severe and non-responsive to other interventions
- » Minimum effective dose and length of treatment³

Any values outside of target range: DON'T JUST SCREEN - INTERVENE

Tailored intervention brochures can be downloaded from https://3dn.unsw.edu.au/positive-cardiometabolic-health-ID

Using a person-centred approach PROVIDE TAILORED LIFESTYLE & NUTRITIONAL INTERVENTIONS:

If arranging multidisciplinary follow-up falls outside your practice scope make appropriate referrals to the person's GP and ensure proactive follow-up.

For physical health interventions create a GP Management Plan (MBS item: 721) and a Team Care Co-ordination Plan (MBS item: 723).

For Mental Health interventions consider using a Mental Health Treatment Plan (MBS items: 2700, 2701, 2715 or 2717) and referral to a psychiatrist and/or psychologist.

- » U sedentariness;
- ↓ screen time;

 ↑ physical activity;

 Account for any

 co-existing physical impairments*
- » Consider referral to exercise physiologist (MBS item: 10953) or physiotherapist (MBS item: 10960)
- » U energy intake; stop soft drinks/juices; ↑ vegetables and fibre
- » Consider referral to dietitis (MBS item: 10954); exercise physiologist (MBS item: 10953); physiotherapist (MBS item: 10960); occupational therapist (MBS item: 10958)⁴
- » Referral to smoking or D&A cessation program
- » Include social worker in multidisciplinary case conference (MBS items: 735 – 758). If the person has a diagnosed mental illness they can also receive individual social worker sessions (MBS item: 80150)
- » Referral to disability support services

- » Consider antihypertensive therapy if lifestyle intervention alone is insufficient*
- » Limit salt in diet
- » Education about <u>blood</u> <u>pressure</u> management
- Diabetes educator
 (MBS item: 10951)
 AT RISK: FPG 5.6 6.9
 mmol/L; HbA1c 42 47
 mmol/mol (6.0 6.4%);
 OGTT; if abnormal refer
 to specialist. Consider
 metformin if lifestyle
 intervention insufficient.
- DIABETES: FPG ≥7.0 mmol/L, RPG ≥11.1 mmol/L, HbA1c ≥48 mmol/mol Endocrine review
- Referral to paediatrician to consider Statin if lifestyle intervention alone is insufficient*
- » Fibrate for triglycerides
- Consider switching, decreasing or discontinuing if metabolic side effects emerge; rationalise any polypharmacy; where possible avoid high metabolic liability medication as first line treatment* (Home medicines review MBS item: 900); provide psychotropic education

¹Certain causes of intellectual disability may alter baseline cardiometabolic risk. ²BMI may be inaccurate if person has muscle wasting caused by physical disability or an inability to stand upright. If BMI is >30, assume at risk waist circumference.

³Weight gain in first 3 months should be <5 kg (or ≤7% from baseline). ⁴In people with dietary insufficiencies consider checking folate and Vit B12. *Consider referral to specialist if additional input required.

If psychotropic medication (excluding stimulants) is commenced please use the following schedule:

Note: more frequent monitoring should occur if clinically indicated. Some medications such as dozapine have additional monitoring requirements. Consider ECG/cardiology review if concern re. QT prolongation or cardiovascular risk factors present.

Baseline	for first 6 weeks	3 months	6 months	9 months	Annually
~					~
v					~
~		~	*	~	~
V	V	V	V	V	~
V		~			~
V		V	V		1
~					V.
	Sostaine V V V V V				

Certain genetic causes of intellectual disability may after the person's cardiometabolic profile. It is important to identify the cause of ID where possible and to proactively manage individuals at risk to prevent further complications. Syndromes with cardiometabolic risk factors include:

Syndrome	Diabetes mollitus	Hypertension	Hypotension	Obesity	Dyslipidacmia
Down	V		V	V	V
Turner	V	V		V	V
Tuberous aclerosis		V			
Williams		V			
Angelman				V	
Sotos	V	V			
Prader-Willi	~	~		V	V

Journal of Policy and Practice in Intellectual Disabilities 1(1): 42-51.

Problem solving fear or refusal of blood tests

- » Tailor communication about blood test rationale and procedure. Accessible information can be downloaded here.
- Involve the person's support networks. Having someone familiar attend the blood test may make the person feel more at ease.
- Behavioural support staff may be able to conduct rehearsal prior to the appointment.
- Have the family or support worker call shead and explain the situation to the pathologist. Ask if there is a pathologist who has experience working with people with ID.
- Request an anaesthetic cream or patch.
- If needed, consider single dose prn benzodiazepam prior to blood test.
- If obtaining a fasting sample is too hard, non-fasting samples are satisfactory for most measures excluding triglycerides.
- Clarify and obtain consent. If necessary consider requesting a blood test while the person is under general anaesthetic for another procedure.

Specific pharmacological interventions

- Consider metformin if: impaired glucose; polycystic ovary syndrome; obesity or rapid weight gain.
- Metformin therapy: start at 250 mg tablet before breakfast and dinner for two weeks then increase to 500 mg bd. Dose can be increased to a maximum of 3 g daily in distretes or pre-diabetes. For off-label use in obesity and pre-diabetes, consent should be obtained. Side effects of nausea, diarrhoes or abdominal cramps should not be tolerated and dose shifted to after meals and/or reduced (or shift to the XR preparation).
- Lipid lowering therapy: use P8S guidelines. Stativ initiation for cholesteral lowering: sinvastatin 10 mg nocts; atorvastatin 10mg nocts; pravastatin 10 mg nocts; rosuvastatin 10 mg nocts.
- Antihypertensive therapy: multiple agents available.
- Vitamis D: glucose metabolism, bone and muscle health may all be impacted by Vit D deficiency. For people at high risk, of Vit D deficiency (for example due to anticonvulsants, residential status) monitor Vit D levels. <50 mmoVL: replevish stores: cholecatoliferol 4,000 IU per day for one month. Maintenance: 1,000 IU. Target > 80 mmoVL.







Funded by NSW Health

Endorsed by:

The Royal Australian and New
Zeeland College of Psychiatrists
The Heart Foundation
Australian Diabetes
Educators Association
Australian College of Nursing
Prader-Willi Synchome Association
of Australia
Tuberous Sciencis Australia
The Australian College
of Mental Health Nurses
NSW Council for Intellectual Disability
Diabetes Australia
ACI Intellectual Disability Network

To cite: Julian Trollor, Carmela Salomon, Jackie Curris, Andrew Watkins, Simon Rosenbaum, Katherine Samaras & Philip B. Wand, 2016, Positive cardiometabolic health for adults with an interfectual disability: an early intervention framework. UNSW Australia.

Adapted with permission from Curtis J, Newall H, Samaras K. CHETI 2011

If psychotropic medication (excluding stimulants) is commenced please use the following schedule:

Note: more frequent monitoring should occur if clinically indicated. Some medications such as dozsnine have additional monitoring requirements. Consider ECG/cardiology review if concern re. Of prolongation or cardiovascular risk factors present.

	Baseline	Weekly forfirst 6 weeks	3 months	6 months	9 months	Annually
Family Hx (diabetes, obesity, CVD in first degree relatives, kidney disease)	~					~
Personal and medication Hx (cause of ID, polycystic ovary syndrome, past psychotropic medication use – dose, efficacy and side effects, current medications)	~					~
Lifestyle review (smoking, alcohol, physical activity, diet)	~		~	*	~	~
Weight/Waist circumference	V	V	V	V	V	V
Other examinations (BM, BP, pulse)	V		~			- V
Tasting lipids and glucose	V		V	~		
HbAic	V					15
* In people with well-controlled disbetes, HbA	Lic could be perto	nmed 3 – 6 m	randhiy.			

Certain genetic causes of intellectual disability may after the person's cardiometabolic profile. It is important to identify the cause of ID where possible and to preaetively manage individuals at risk to prevent further complications. Syndromes with cardiometabolic risk factors include:

Diabetes mollitus	Hypertension	Hypotension	Obesity	Dystipidacmia
V		V	V	V
V	V		V	V
	V			
	V			
			V	
V	V			
V	~		V	V

Journal of Policy and Practice in Intellectual Disabilities 1(1): 42-51.

Problem solving fear or refusal of blood tests

- Tailor communication about blood test rationale and procedure. Accessible information can be downloaded here.
- Involve the person's support networks. Having someone familiar attend the blood test may make the person feel more at ease.
- Behavioural support staff may be able to conduct rehearsal prior to the appointment.
- Have the family or support worker call shead and explain the situation to the pathologist. Ask if there is a pathologist who has experience working with people with ID.
- Request an anaesthetic cream or patch.
- If needed, consider single dose prn benzodiazepam prior to blood test.
- If obtaining a fasting sample is too hard, non-fasting samples are satisfactory for most measures excluding triglycerides.
- Clarify and obtain consent. If necessary consider requesting a blood test while the person is under general anaesthetic for another procedure.

Specific pharmacological interventions

- Consider metformin if: impaired glucose; polycystic ovary syndrome; obesity or rapid weight gain.
- Metformin therapy: start at 250 mg tablet before breakfast and dinner for two weeks then increase to 500 mg bd. Dose can be increased to a maximum of 3 g daily in diabetes or pre-diabetes. For off-label use in obesity and pre-diabetes, consent should be obtained. Side effects of nousea, diarnhoes or addominal cramps should not be tolerated and dose shifted to after meals and/or reduced jor shift to the XR preparation).
- Lipid lowering therapy: use P8S guidelines. Stativ initiation for cholesteral lowering: sinvastatin 10 mg nocts; atorvastatin 10mg nocts; pravastatin 10 mg nocts; rosuvastatin 10 mg nocts.
- Antihypertensive therapy: multiple agents available.
- Vitamia D: glucose metabolism, bone and muscle health may all be impacted by Vit D deficiency. For people at <u>high risk</u>. of Vit D deficiency (for example due to articonvulsants, residential status) monitor VtD levels. <50 nmoVL: replexish stores: chalecataliferal 4,000 IU per day for one month. Maintenance: 1,000 IU. Target > 50 nmoVL.







Funded by NSW Health

Endorsed by:

The Royal Australian and New Zealand College of Psychiatrists
The Heart Foundation
Australian Diabetes
Educators Association
Australian College of Nursing
Prader Willi Syndrome Association
of Australia
Tuberous Sciences Australia
The Australian College
of Mental Health Nurses
NSW Council for Intellectual Disability
Diabetes Australia
ACI Intellectual Disability Network

To cite: Julian Trollor, Carmela Salomon, Jackie Curris, Andrew Watkins, Simon Rosenbaum, Katherine Samaras & Philip B. Wand, 2016, Positive cardiometabolic health for adults with an interfectual disability: an early intervention framework. UNSW Australia.

Adapted with permission from Curtis J. Newall H. Samaras K. CHETI 2011

If psychotropic medication (excluding stimulants) is commenced please use the following schedule:

Note: more frequent monitoring should occur if clinically indicated. Some medications such as dozapine have additional monitoring requirements. Consider ECG/cardiology review if concern re. QT prolongation or cardiovascular risk factors present.

	Baseline	Weekly for first 6 weeks	3 months	6 months	9 months	Annually
Family Hx (diabetes, obesity, CVD in first degree relatives, kidney disease)	~					~
Personal and medication Hx (cause of ID, polycystic ovary syndrome, past psychotropic medication use — dose, efficacy and side effects, current medications)	~					~
Lifestyle review (smoking, alcohol, physical activity, diet)	~		~	Y	~	~
Weight/Waist circumference	V	~	V	V	V	~
Other examinations (BMI, BP, pulse)	~		~			~
Fasting lipids and glucose	V		~	V		~
HbA1c	~					V.

Certain genetic causes of intellectual disability may after the person's cardiometabolic profile. It is important to identify the cause of ID where possible and to proactively manage individuals at risk to prevent further complications. Syndromes with cardiometabolic risk factors include:

Diabetes mollitus	Hypertension	Hypotension	Obesity	Dystipidacmia
V		V	V	V
V	V		V	V
	V			
	V			
			V	
V	V			
V	~		V	V

Journal of Policy and Practice in Intellectual Disabilities 1(1): 42-51.

Problem solving fear or refusal of blood tests

- failor communication about blood test rationale and procedure. Accessible information can be downloaded here.
- Involve the person's support networks. Having someone familiar attend the blood test may make the person feel more at ease.
- Behavioural support staff may be able to conduct rehearsal prior to the appointment.
- Have the family or support worker call shead and explain the situation to the pathologist. Ask if there is a pathologist who has experience working with people with ID.
- Request an anaesthetic cream or patch.
- If needed, consider single dose prn benzodiazepam prior to blood test.
- If obtaining a fasting sample is too hard, non-fasting samples are satisfactory for most measures excluding triglycerides.
- Clarify and obtain consent. If necessary consider requesting a blood test while the person is under general anaesthetic for another procedure.

Specific pharmacological Interventions

- Consider metformin if: impaired glucose; polycystic overy syndrome; obesity or rapid weight gain.
- Metformin therapy: start at 250 mg tablet before breakfast and dinner for two weeks then increase to 500 mg bd. Dose can be increased to a maximum of 3 g daily in distretes or pre-diabetes. For off-label use in obesity and pre-diabetes, consent should be obtained. Side effects of nausea, diarrhoes or abdominal cramps should not be tolerated and dose shifted to after meals and/or reduced (or shift to the XR preparation).
- Lipid lowering therapy: use P8S guidelines. Stativ initiation for cholesteral lowering: sinvastatin 10 mg nocts; atorvastatin 10mg nocts; pravastatin 10 mg nocts; rosuvastatin 10 mg nocts.
- Antihypertensive therapy: multiple agents available.
- Vitamia D: glucose metabolism, bone and muscle health may all be impacted by Vit D deficiency. For people at <u>high risk</u> of Vit D deficiency (for example due to articonvulsants, residential status) monitor Vit D levels. <50 nmoVL: replexish stores: cholecalciferol 4,000 IU per day for one month. Maintenance: 1,000 IU. Target > 50 nmoVL.







Funded by MSW Health

Endorsed by:

The Royal Australian and New Zealand College of Psychiatrists
The Heart Foundation
Australian Clabetes
Educators Association
Australian College of Mursing
Prader-Willi Syndrome Association
of Australia
Tuberous Sciencias Australia
The Australian College
of Mental Health Nurses
NSW Council for Intellectual Disability
Diabetes Australia
ACI Intellectual Disability Network

To cite: Julian Trollor, Carmela Salomon, Jackie Curris, Andrew Watkins, Simon Rosenbaum, Katherine Samaras & Philip B. Wand, 2016, Positive cardiometabolic health for adults with an interfectual disability: an early intervention framework. UNSW Australia.

Adapted with permission from Curtis J, Newall H, Samaras K. CHETI 2011

If psychotropic medication (excluding stimulants) is commenced please use the following schedule:

Note: more frequent monitoring should occur if clinically indicated. Some medications such as dozapine have additional monitoring requirements. Consider ECG/cardiology review if concern re. QT prolongation or cardiovascular risk factors present.

	Baseline	Weekly for first 6 weeks	3 months	6 months	9 months	Annually
Family Hx (diabetes, obesity, CVD in first degree relatives, kidney disease)	~					~
Personal and medication Hx (cause of ID, polycystic ovary syndrome, past psychotropic medication use — dose, efficacy and side effects, current medications)	~					~
Lifestyle review (smoking, alcohol, physical activity, diet)	~		~	~	~	~
Weight/Waist circumference	V	~	V	V	V	~
Other examinations (BMI, BP, pulse)	~		~			~
Fasting lipids and glucose	V		~	V		~
HbA1c	_					J.

Certain genetic causes of intellectual disability may after the person's cardiometabolic profile. It is important to identify the cause of ID where possible and to proactively manage individuals at risk to prevent further complications. Syndromes with cardiometabolic risk factors include:

Diabetes mollitus	Hypertension	Hypotension	Obesity	Dyslipidacmia
V		V	V	V
V	V		V	V
	V			
	V			
			V	
V	V			
V	V		V	V /

Adapted Proc. Wallace, R. A. (2004). "Fisk factors for coronary artery disease among individuals with rare syndrome intellectual disabilities. Journal of Policy and Practice in Intellectual Disabilities 1(1): 42-51.

Problem solving fear or refusal of blood tests

- Tailor communication about blood test rationale and procedure. Accessible information can be downloaded here.
- Involve the person's support networks. Having someone familiar attend the blood test may make the person feel more at ease.
- Behavioural support staff may be able to conduct rehearsal prior to the appointment.
- Have the family or support worker call shead and explain the situation to the pathologist. Ask if there is a pathologist who has experience working with people with ID.
- Request an anaesthetic cream or patch.
- If needed, consider single dose prn benzodiazepam prior to blood test.
- If obtaining a fasting sample is too hard, non-fasting samples are satisfactory for most measures excluding triglycerides.
- Clarify and obtain consent. If necessary consider requesting a blood test while the person is under general anaesthetic for another procedure.

Specific pharmacological interventions

- Consider metformin if: impaired glucose; polycystic ovary syndrome; obesity or rapid weight gain.
- Metformin therapy: start at 250 mg tablet before breakfast and dinner for two weeks then increase to 500 mg bd. Dose can be increased to a maximum of 3 g daily in diabetes or pre-diabetes. For off-label use in obesity and pre-diabetes, consent should be obtained. Side effects of neusea, diarnhoes or addominal cramps should not be tolerated and dose shifted to after meals and/or reduced (or shift to the XR preparation).
- Lipid lowering therapy: use P8S guidelines. Stativ initiation for cholesteral lowering: sinvastatin 10 mg nocts; atorvastatin 10mg nocts; pravastatin 10 mg nocts; rosuvastatin 10 mg nocts.
- Antihypertensive therapy: multiple agents available.
- Vitamia D: glucose metabolism, bone and muscle health may all be impacted by Vit D deficiency. For people at <u>high risk</u>. of Vit D deficiency (for example due to articonvulsants, residential status) monitor VtD levels. <50 nmoVL: replexish stores: chalecataliferal 4,000 IU per day for one month. Maintenance: 1,000 IU. Target > 50 nmoVL.







Funded by NSW Health

Endorsed by:

The Royal Australian and New Zealand College of Psychiatrists
The Heart Foundation
Australian Diabetes
Educators Association
Australian College of Mursing
Prader Willi Syndrome Association
of Australia
Tuberous Sciencias Australia
The Australian College
of Mental Health Nurses
NSW Council for Intellectual Disability
Diabetes Australia
ACI Intellectual Disability Network

To cite: Julian Trollor, Carmela Salomon, Jackie Curris, Andrew Watkins, Simon Rosenbaum, Katherine Samaras & Philip B. Wand, 2016, Positive cardiometabolic health for adults with an interfectual disability: an early intervention framework. UNSW Australia.

Adapted with permission from Curtis J. Newall H. Samaras K. CHETI 2011

If psychotropic medication (excluding stimulants) is commenced please use the following schedule:

Note: more frequent monitoring should occur if clinically indicated. Some medications such as dozapine have additional monitoring requirements. Consider ECG/cardiology review if concern re. QT prolongation or cardiovascular risk factors present.

	Boseline	Weekly for first 6 weeks	3 months	6 months	9 months	Annually
Family Hx (diabetes, obesity, CVD in first degree relatives, kidney disease)	~					~
Personal and medication Hx (cause of ID, polycystic ovary syndrome, past psychotropic medication use — dose, efficacy and side effects, current medications)	~					~
Lifestyle review (smoking, alcohol, physical activity, diet)	~		¥	×	~	~
Weight/Waist circumference	V	~	~	V	V	~
Other examinations (BMI, BP, pulse)	V		~			~
Fasting lipids and glucose	~		~	V		-
HbA1c	_					V.

Certain genetic causes of intellectual disability may after the person's cardiometabolic profile. It is important to identify the cause of ID where possible and to proactively manage individuals at risk to prevent further complications. Syndromes with cardiometabolic risk factors include:

Diabetes mollitus	Hypertension	Hypotension	Obesity	Dystipidacmia
V		V	V	V
V	V		V	V
	V			
	V			
			V	
V	V			
V	~		V	V

Journal of Policy and Practice in Intellectual Disabilities 1(1): 42-51.

Problem solving fear or refusal of blood tests

- Tailor communication about blood test rationale and procedure. Accessible information can be downloaded here.
- Involve the person's support networks. Having someone familiar attend the blood test may make the person feel more at ease.
- Behavioural support staff may be able to conduct rehearsal prior to the appointment.
- Have the family or support worker call shead and explain the situation to the pathologist. Ask if there is a pathologist who has experience working with people with ID.
- Request an anaesthetic cream or patch.
- If needed, consider single dose prn benzodiazepam prior to blood test.
- If obtaining a fasting sample is too hard, non-fasting samples are satisfactory for most measures excluding triglycerides.
- Clarify and obtain consent. If necessary consider requesting a blood test while the person is under general anaesthetic for another procedure.

Specific pharmacological interventions

- onsider metformin if: impaired glucose; polycystic ovary syndrome; obesity or rapid weight gain.
- Metformin therapy: start at 250 mg tablet before breakfast and dinner for two weeks then increase to 500 mg bd. Dose can be increased to a maximum of 3 g daily in disbetes or pre-diabetes. For off-label use in obesity and pre-diabetes, consent should be obtained. Side effects of nausea, diarnhoes or addominal cramps should not be tolerated and dose shifted to after meals and/or reduced (or shift to the XR) preparation).
- Lipid lowering therapy; use PSS guidelines. Stativ initiation for cholesteral lowering: sinvastatin 10 mg nocte; atorvastatin 10 mg nocte; pravastatin 10 mg nocte; rosuvastatin 10 mg nocte.
- Antihypertensive therapy: multiple agents available.
- Vitamia D: glucose metabolism, bone and muscle health may all be impacted by Vit D deficiency. For people at high risk, I Vit D deficiency (for example due to anticonvulsants, residential status) monitor Vit D levels. <50 nmoVL: replecish status; cholecalaiferal 4,000 IU per day for one month. Maintagance: 1,000 IU. Target > 80 nmoVL.







Funded by NSW Health

Endorsed by:

The Royal Australian and New Zeeland College of Psychiatrists
The Heart Foundation
Australian Diabetes
Educators Association
Australian College of Nursing
Practer-Willi Syndrome Association
of Australia
Tuberous Sciencis Australia
The Australian College
of Mental Health Nurses
ISW Council for Intellectual Disability
Diabetes Australia

To ote: Julian Trollor, Carmela Salonon, Jackie Curlis, Andrew Wattins, Simon Rosenbaum, Katterine Samaras & Philip B. Hard, 2016, Positive conformation health for adults with an intellectual disability: an early intervention framework. UNSW Australia.

AC Intellectual Disability Network

Adapted with permission from Curtis J. Newall H. Samaras K. ØHETI 2011

If psychotropic medication (excluding stimulants) is commenced please use the following schedule:

Note: more frequent monitoring should occur if clinically indicated. Some medications such as dozapine have additional monitoring requirements. Consider ECG/cardiology review if concern re. QT prolongation or cardiovascular risk factors present.

	Boseline	Weekly for first 6 weeks	3 months	6 months	9 months	Annually
Family Hx (diabetes, obesity, CVD in first degree relatives, kidney disease)	~					~
Personal and medication Hx (cause of ID, polycystic ovary syndrome, past psychotropic medication use – dose, efficacy and side effects, current medications)	~					~
Lifestyle review (smoking, alcohol, physical activity, diet)	~		~	Y	~	~
Weight/Waist circumference	V	~	V	V	~	V
Other examinations (BMI, BP, pulse)	V		~			~
Fasting lipids and glucose	V		1	V		~
HbA1c	_					V.

Certain genetic causes of intellectual disability may after the person's cardiometabolic profile. It is important to identify the cause of ID where possible and to proactively manage individuals at risk to prevent further complications. Syndromes with cardiometabolic risk factors include:

Syndrome	Diabetes mellitus	Hypertension	Hypotension	Obesity	Dystipidacmia
Down	V		V	V	V
Turner	V	V		V	V
Tuberous sclerosis		V			
Williams		V			
Angelman				V	
Sotos	V	V			
Prader-Willi	~	~		V	V

Adapted from: Wallace, R. A. (2004). "Fisk factors for coronary artery disease among individuals with rare syndrome intellectual disabilities."

Journal of Policy and Practice in Intellectual Disabilities 1(1): 42 – 51.

Problem solving fear or refusal of blood tests

- Tailor communication about blood test rationale and procedure. Accessible information can be downloaded here.
- Involve the person's support networks. Having someone familiar attend the blood test may make the person feel more at ease.
- Behavioural support staff may be able to conduct rehearsal prior to the appointment.
- » Have the family or support worker call shead and explain the situation to the pathologist. Ask if there is a pathologist who has experience working with people with ID.
- Request an anaesthetic cream or patch.
- If needed, consider single dose prn benzodiazepam prior to blood test.
- If obtaining a fasting sample is too hard, non-fasting samples are satisfactory for most measures excluding triglycerides.
- Clarify and obtain consent. If necessary consider requesting a blood test while the person is under general anaesthetic for another procedure.

Specific pharmacological interventions

- Consider metformin if: impaired glucose; polycystic avary syndrome; obesity or rapid weight gain.
- Metformin therapy: start at 250 mg tablet before breakfast and dinner for two weeks then increase to 500 mg bd. Dose can be increased to a maximum of 3 g daily in diabetes or pre-diabete. For off-label use in obesity and pre-diabetes, consent should be obtained. Side effects of nauses, diarrhoes or addominal cramps should not be tolerated and dose shifted to after meals and/or reduced for shift to the XR preparation).
- Lipid lowering therapy; use PBS guidelines. Stativ initiation for cholesteral lowering: sinvastatin 10 mg nocte; atorvastatin 10mg nocte; pravastatin 10 mg nocte; rosuvastatin 10 mg nocte.
- Antihypertensive therapy: multiple agents available.
- Vitamia D: glucose metabolism, bone and muscle health may all be impacted by Vit D deficiency. For people at <u>high risk</u> of Vit D deficiency (for example due to articonvulsants, residential status) monitor Vit D levels. <50 nmoVL: replexish stores: cholecalciferol 4,000 IU per day for one month. Maintenance: 1,000 IU. Target > 50 nmoVL.







Parisaged by MISHY Yealth

Endorsed by:

The Royal Australian and New Zealand College of Psychiatrists
The Heart Foundation
Australian Diabetes
Educators Association
Australian College of Nursing
Prader-Willi Synchome Association
of Australian
Tuberous Scienosis Australia
The Australian College
of Mental Health Nurses
NSW Council for Intellectual Disability
Diabetes Australia
ACI Intellectual Disability Network

Norite: Julian Trollor, Carronal Salomon, Sachia Caria, Andrew Watkins, Simon Rosenbaum, Katherine Samuras & Philip B. Ward, 2016, Positive cardiometabolic health for adults with an interfectual disability: an early intervention framework. UNSW Australia.

Adapted with permission from Curtis J. Newall H. Samaras K. CHETI 2011

For People with an Intellectual Disability

Positive cardiometabolic health for people with an intellectual disability: an early intervention framework

Dear Health Professional,

Here is a link to a free suite of cardiometabolic resources to help improve health in your patients with an intellectual disability:



https://3dn.unsw.edu.au/positivecardiometabolic-health-ID

People with an intellectual disability have poorer health outcomes than the general population and an over-representation of specific cardiometabolic risk factors.

The cardiometabolic resources available include:

- » An early intervention guideline that identifies intellectual disability-specific cardiometabolic risk areas and target values, monitoring schedules, intervention strategies, and tips for overcoming common monitoring problems such as a fear of blood tests.
- » A toolkit of free cardiometabolic resources for people with an intellectual disability and their carers that you can print off and share with your patients.





This postcard was adapted with permission from the Lester UK positive health resource card. This postcard was funded by NSW Health.



B12644









For Family and other Carers

Positive cardiometabolic health for people with an intellectual disability: an early intervention framework

Dear Health Professional,

Here is a link to a free suite of cardiometabolic resources to help improve health in your patients with an intellectual disability:



https://3dn.unsw.edu.au/positive-cardiometabolic-health-ID

People with an intellectual disability have poorer health outcomes than the general population and an over-representation of specific cardiometabolic risk factors.

The cardiometabolic resources available include:

- » An early intervention guideline that identifies intellectual disability-specific cardiometabolic risk areas and target values, monitoring schedules, intervention strategies, and tips for overcoming common monitoring problems such as a fear of blood tests.
- » A toolkit of free cardiometabolic resources for people with an intellectual disability and their carers that you can print off and share with your patients.





This postcard was adapted with permission from the Lester UK positive health resource card. This postcard was funded by NSW Health.



B12644









The Early Intervention Framework has been endorsed by:























ACI Intellectual
Disability Network







The "Positive Cardiometabolic Health for People with an Intellectual Disability: an Early Intervention Framework" has been officially recognised as an accepted clinical resource by The Royal Australian College of General Practitioners



Accepted clinical resource







Who developed the resources?



Steering Committee Member	Position
Prof Julian Trollor	Head, Department of Developmental Disability Neuropsychiatry Chair, Intellectual Disability Mental Health Professor, School of Psychiatry, UNSW Medicine
Dr Carmela Salomon	Project Officer, Department of Developmental Disability Neuropsychiatry
Dr Jackie Curtis	Clinical Director of Youth Mental Health, SESLHD; Lead of the Bondi Early Psychosis Program; Conjoint Senior Lecturer, School of Psychiatry, UNSW Medicine
Prof Katherine Samaras	Professor of Medicine, UNSW Australia; Senior Staff Specialist, Dep of Endocrinology St Vincent's Hospital; Laboratory Head, Adipose Biology Diabetes and Metabolism Division, Garvan Institute of Medical Research; Director and Founder Australian Centre for Metabolic Health, St Vincent's Campus
A/Prof Philip Ward	Associate Professor, School of Psychiatry, UNSW Medicine; Director of Schizophrenia Research Institute, Liverpool Hospital
Dr Simon Rosenbaum	Lecturer, School of Medical Sciences, UNSW Medicine; National Director of Exercise and Sports Science Australia
Mr Andrew Watkins	Clinical Nurse Consultant, Keeping the Body in Mind, SESLHD







How do you use the resources?

- Panel 1: Practical application of the framework
- Panel 2: Clinical approaches to managing risk
- Access the 3DN website:

https://3dn.unsw.edu.au/positive-cardiometabolic-health-ID

- Opportunities:
 - Incorporation onto clinical care pathways



